EXCLUSIVE DATA

PREMIUM STATS

WEEKS REG + POST LEAGUE SEASON NCAA 2018

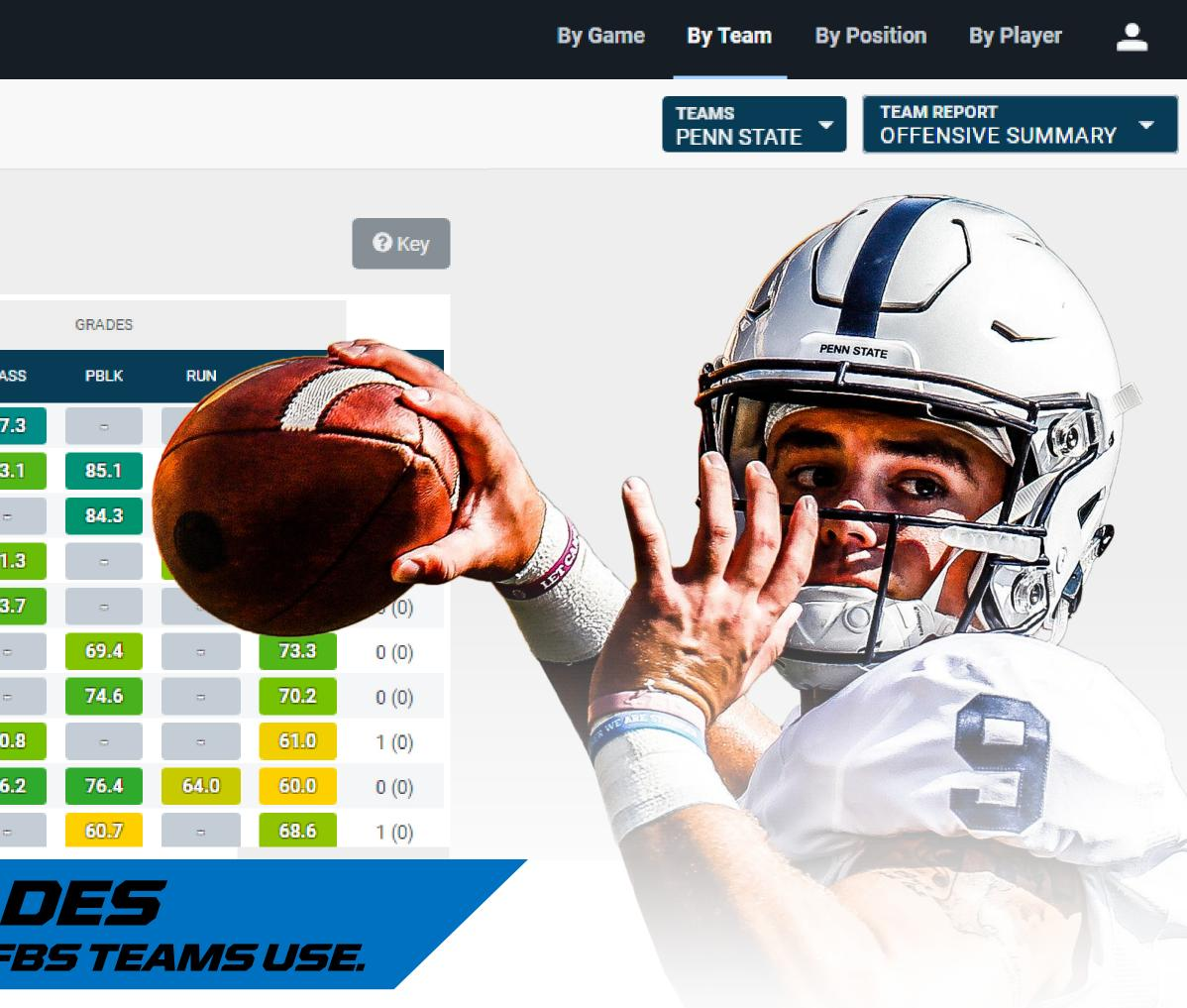
PENNST Offense Summary


					SN/	AP COUNTS	i			
RANK	PLAYER	POS	#G	тот	PASS	PBLK	RUN	RBLK	OFF	PAS
1	Sean Clifford	QB	1	2	1	0	0	1	88.7	87.
2	Miles Sanders	HB	2	97	33	19	34	11	85.8	73.
3	<u>Ryan Bates</u>	Т	2	147	0	78	0	69	82.8	-
4	Trace McSorley	QB	2	147	78	0	11	58	75.2	71.
5	Mac Hippenhammer	WR	2	22	7	0	0	15	74.2	73.
6	Connor McGovern	G	2	147	0	78	0	69	72.6	œ
7	Steven Gonzalez	G	2	147	0	78	0	69	71.4	-
8	Brandon Polk	WR	2	72	39	0	0	33	69.2	70.
9	Mark Allen	HB	2	37	18	4	13	2	67.1	76.
10	Michal Menet	С	2	147	0	78	0	69	67.0	



EXCLUSIVE PLAYER GRADES DATA THAT ALL = NFL TEAMS AND 4 FBS TEAMS USE.







PF7

/ NULTIPLE REPORTS

= 😁	PREMIUM	STATS
	SEASON 2018	WEEKS REG + POST

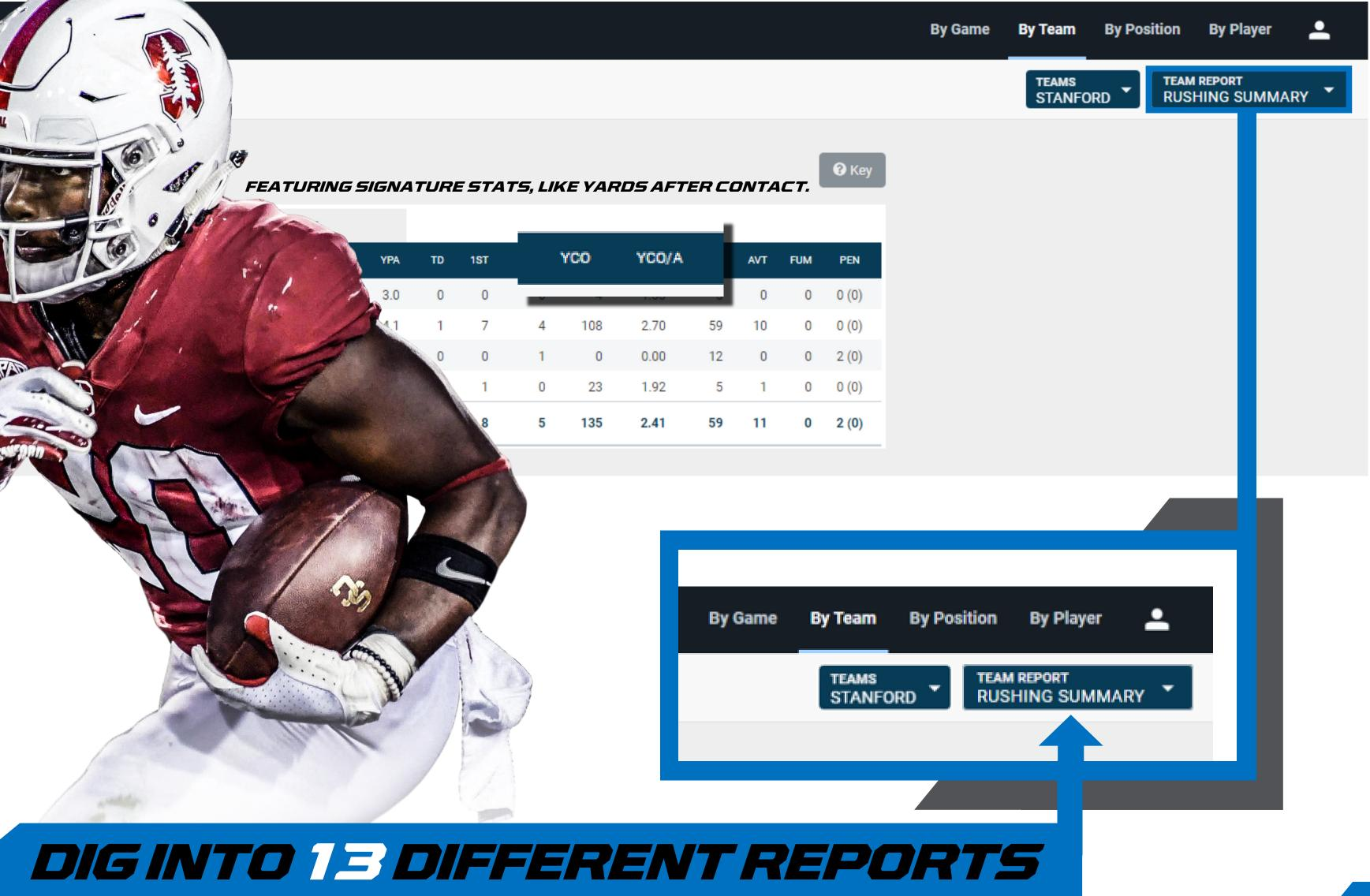
STANFO Rushing Summary

				_	
RANK	PLAYER	POS	#G	SNP	OFF
1	Trevor Speights	HB	2	3	63.9
2	Bryce Love	HB	2	40	59.1
3	K.J. Costello	QB	2	56	82.1
4	Cameron Scarlett	HB	2	13	50.2

EVERY GAME.

EVERY PLAYER.

EVERYPLAY.





PREMUMFEATURE5

PREMIUM STATS \equiv



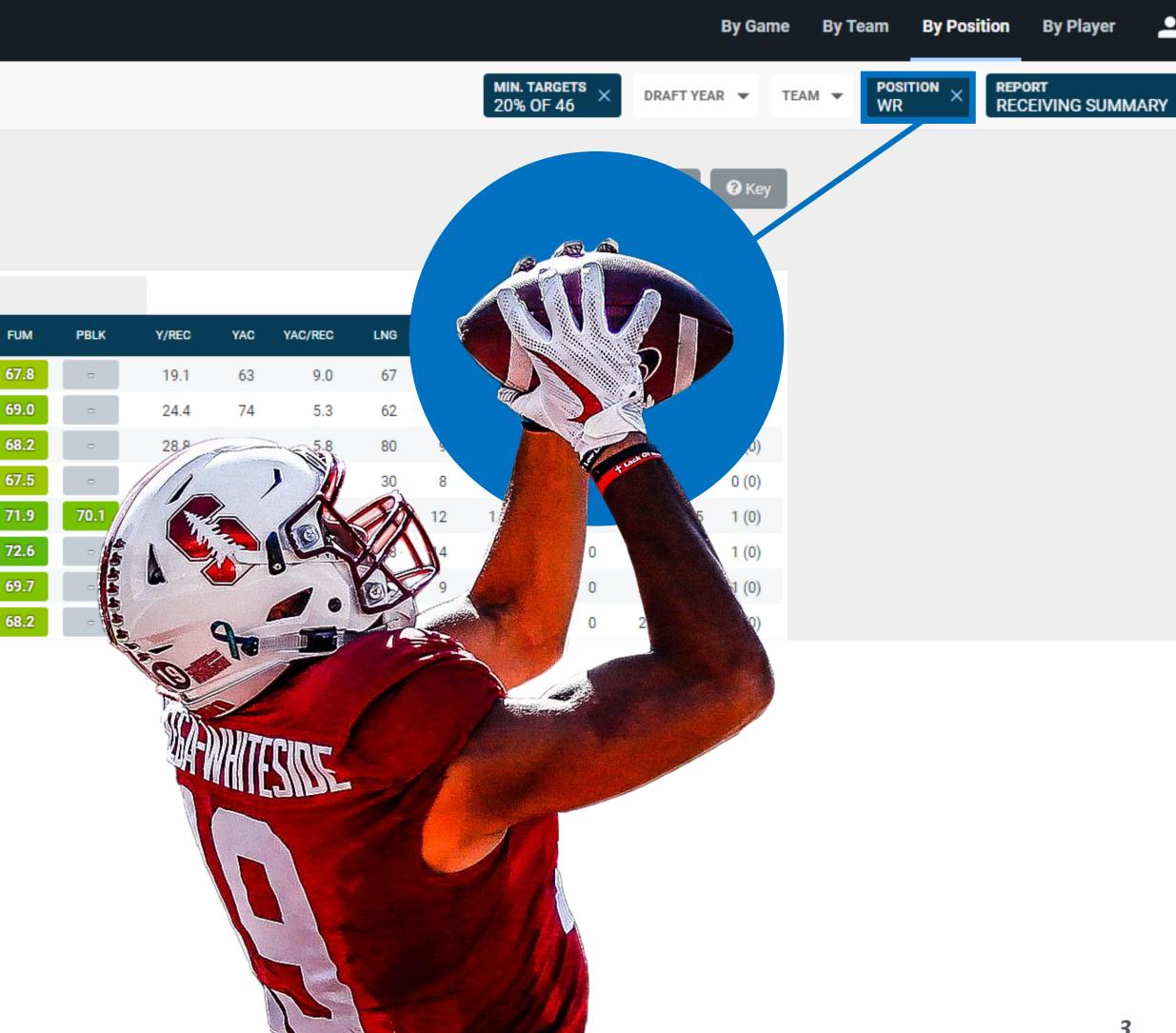
Receiving Summary


Grades and most receiving stats, including passer rating when targeted.

												GRADES	5
RANK	PLAYER	POS	#G	TEAM	төт	REC	REC%	YDS	TD	OFF	RECV	DROP	
1	John Hightower	WR	2	BOISES	10	7	70.0	134	1	94.5	90.9	78.5	
2	Emanuel Hall	WR	2	MIZZOU	17	14	82.4	342	3	90.9	90.1	68.7	
3	JJ Arcega-Whiteside	WR	2	STANFO	14	10	71.4	288	3	90.0	89.5	64.9	
4	Kendrick Rogers	WR	2	TEXASM	10	9	90.0	153	2	89.9	89.2	80.1	
5	Laviska Shenault Jr.	WR	2	COLORA	24	21	87.5	388	2	85.3	88.3	75.2	
6	Quez Watkins	WR	2	SOUTHM	22	19	86.4	219	4	86.6	86.5	85.9	
7	Jakobi Meyers	WR	1	NCSTAT	15	14	93.3	162	0	84.4	85.7	83.3	
8	Shawn Poindexter	WR	2	ARIZON	18	11	61.1	202	0	86.6	85.2	64.6	



FILTER BY POSITION, SEE NATIONAL RANK.





/ OTHER FEATURES

Sea	son	2018 🔻]	١	Week		All	٣				
Divi	sion	FBS		~ (Conference	Conference Power 5, Non-Power 5, AAC, ACC,						
Tear	m	Air Force, Akron, Ala	bama, A	Americ 🖌 🕴	Position Group		T, G, C					
Min	. Snaps	10			Draft Eligible		2022, 2021,	2020, 2019	9, 2018, 20	1 * c	lass S	
Ran	ked?	All]	I	nclude Nullifi	ed Plays	Y	T			C	
$ \triangleleft$	<	1 of 2 ?	>	di Ü	©	100%	T	. ~	Ģ			
							SNAPS				0	
#	Pos 🔤	Player ⇔	# ⊜	Team		Pass/ Rec	Pass ⇔ Block	Rush ⊜ Att	Run ⊜ Block	Overall 👌	Pa 🗍	
1	т	Thomas, Andrew	71	Georgia	71	0	39	0	32	91.1 <i>(</i> 1 <i>)</i>	-	
2	с	Farrell, Chandler	60	South Carolina	ı 15	0	6	0	9	83.2 (-)	-	
3	с	McCollum, Ryan	77	Texas A&M	43	0	9	0	34	82.9 (-)	-	
4	G	Anderson, Jack	56	Texas Tech	155	0	89	0	66	82.1 (7)	-	
5	т	Van Lanen, Cole	71	Wisconsin	109	0	32	0	77	81.3 (7)	-	
6	G	Clary, Ty	66	Arkansas	64	0	27	0	37	80.7 (9)	-	
7	G	Clemens, Cole	74	Vanderbilt	129	0	59	0	70	80.6 (10)	-	
8	С	Ismael, Keith	60	San Diego Stat	e 135	0	61	0	74	80.2 (-)	-	
9	G	Fortner, Luke	79	Kentucky	24	0	11	0	13	79.9 (-)	-	
10	с	Van Hoeven, Mike	60	Eastern Michiga	in 11	0	2	0	9	79.2 (-)	-	

CLASS FILTER

HOW DOES YOUR STAR RECRUIT COMPARE TO HIS CLASS?



Video XOS

•

Soph	omore		~													
🗆 Se	enior		A													
🗆 R\$	S Junior															
🗆 Ju	inior		_													
🗆 R\$	S Sophomo	re														
	ophomore															
	S Freshman															
	eshman									S	TATS					
□ N,	/Α		vn ⇔	Disc. ⊜ Pen.	Tgt ⊜	Rec ⊜	TD ⊜	Int ⊜	MT⇔	Fum 👙	SK ⊜	Ht⊜	Hu 🔶	Total ⊜ Press.	Pen 👙	Key ⊜ Plays
-	58.6 (22	-	92.0 (1)	77.4	0	0	0	0	0	0	0	0	3	3	0	17
-	75.6 (-,	-	80.8 (-)	74.1	0	0	0	0	0	0	0	0	0	0	0	7
-	47.5 (-)	-	77.8 (2)	77.9	0	0	0	0	0	0	0	0	0	0	0	15
-	78.4 (10	-	85.2 (5)	82	0	0	0	0	0	0	0	0	1	1	0	30
-	91.3 (-)	-	76.4 (18)	79.1	0	0	0	0	0	0	0	0	0	0	0	25
-	77.4 (-)	-	83.0 (8)	79.7	0	0	0	0	0	0	0	1	0	1	0	11
-	81.3 (80	-	78.0 (18)	81.9	0	0	0	0	0	0	0	0	1	1	0	23
-	83.2 (-)	-	79.8 (1)	78.3	0	0	0	0	0	0	1	0	0	1	0	27
-	84.2 (-)	-	73.3 (-)	76.2	0	0	0	0	0	0	0	0	0	0	0	6
-	73.0 (-,	-	71.6 (-)	72.7	0	0	0	0	0	0	0	0	0	0	0	2
					1											



CALERFEATURES

Season	2018 🗘	Segment	Regular	Week	00, 01, 02, 03, 04, 05, 06, 07, 08, 🖍	Position	T
Division	FBS	Conference	AAC, ACC, Big Ten, Big-12, Confe	Team	Air Force, Akron, Alabama, Americ 🚩		
Min. Snaps	20	Draft Eligible	2021, 2020, 2019, 2018, 2017	Class	Grad, RS Senior, Senior, RS Junio 🚩		
Player lastname	Lastname, lastname,	Players	Abojei, Eric, Absheer, Kai, Acosta, 💌			Video	XOS 🗘
Opponent	AAC, ACC, Big Ten, Big-12, Confe	No Play	Y, N	Play Position	LT, LG, C, RG, RT, Other		
$ \triangleleft < 1$	of 2 ? > ▷ Č) ((1009	6 🗘 🗛 🕞	Find	Next		




							Dece Disalitan									Run Blocking		
										Pass Blocking						KUN B	locking	
#	Player 🖨	Penalties	Key Plays ⊜	Sacks 🔤	Hits 😂	Hurries 😂	BDs ⊜	Total O Press.	% Inside	% Outside	% Bullrush 👙	% Unblocked 🖨	Press. ⊜ Allowed %	Knockdown % 🖨	PBE 🔤	Impact Run Block %	Defeated Run Block %	
Avg									34.4%	45.5%	8.2%	10.7%	4.2%	1.1%	96.7	7.9%	9.3%	
1	Anderson, Sebastian	<u>0</u>	<u>24</u>	2	2	<u>11</u>	4	<u>15</u>	<u>20.0%</u>	<u>73.3%</u>	<u>6.7%</u>	<u>0.0%</u>	13.5%	3.6%	89.4	<u>0.0%</u>	<u>18.2%</u>	
2	Ulmer, Will	<u>0</u>	<u>25</u>	<u>0</u>	2	<u>10</u>	1	<u>12</u>	<u>8.3%</u>	<u>75.0%</u>	<u>16.7%</u>	<u>0.0%</u>	14.0%	2.3%	89.5	<u>9.5%</u>	<u>6.3%</u>	
3	Thomas-Ishman Sr., Ray	2	<u>34</u>	2	<u>0</u>	<u>9</u>	2	<u>11</u>	<u>9.1%</u>	<u>54.5%</u>	<u>36.4%</u>	<u>0.0%</u>	11.1%	2.0%	91.2	<u>12.7%</u>	<u>7.0%</u>	
4	Weaver, Isaac	1	<u>28</u>	1	1	<u>9</u>	<u>0</u>	<u>11</u>	<u>9.1%</u>	<u>54.5%</u>	<u>36.4%</u>	0.0%	13.9%	2.5%	89.2	<u>15.5%</u>	<u>6.9%</u>	
5	Johnson, Lucas	<u>0</u>	<u>21</u>	1	1	<u>8</u>	1	<u>10</u>	<u>20.0%</u>	<u>70.0%</u>	0.0%	0.0%	11.9%	2.4%	90.8	<u>5.6%</u>	<u>5.6%</u>	
6	Wesley, Barry	1	<u>38</u>	2	2	<u>6</u>	<u>4</u>	<u>10</u>	<u>30.0%</u>	<u>30.0%</u>	<u>0.0%</u>	<u>40.0%</u>	6.7%	2.7%	94.7	<u>5.7%</u>	<u>11.4%</u>	
7	Hambright, Arlington	1	<u>19</u>	1	1	<u>8</u>	<u>0</u>	<u>10</u>	<u>70.0%</u>	<u>20.0%</u>	0.0%	<u>10.0%</u>	10.8%	2.2%	91.7	<u>5.1%</u>	<u>5.1%</u>	
8	Moore Jr., Dan	2	22	<u>3</u>	<u>3</u>	<u>4</u>	2	<u>10</u>	<u>50.0%</u>	<u>50.0%</u>	0.0%	<u>0.0%</u>	12.0%	7.2%	90.1	<u>4.0%</u>	<u>10.0%</u>	
9	Knox, Ben	2	<u>35</u>	<u>0</u>	2	Z	<u>10</u>	<u>9</u>	<u>33.3%</u>	<u>66.7%</u>	0.0%	<u>0.0%</u>	5.9%	1.3%	95.6	<u>4.8%</u>	<u>14.5%</u>	
10	Swingler, Eric	<u>0</u>	<u>20</u>	1	2	<u>6</u>	1	<u>9</u>	<u>44.4%</u>	<u>55.6%</u>	<u>0.0%</u>	<u>0.0%</u>	11.1%	3.7%	91.4	<u>4.8%</u>	3.2%	

WIN RATES, PRESSURE BREAKDOWN, AND MORE. COMPARE TO CONFERENCE OR FBS AVERAGE.



HOW DID THE O-LINE PERFORM?



SIGNATURESTATS

PREMIUM STATS

WEEKS > LEAGUE SEASON NCAA 2018 0-15

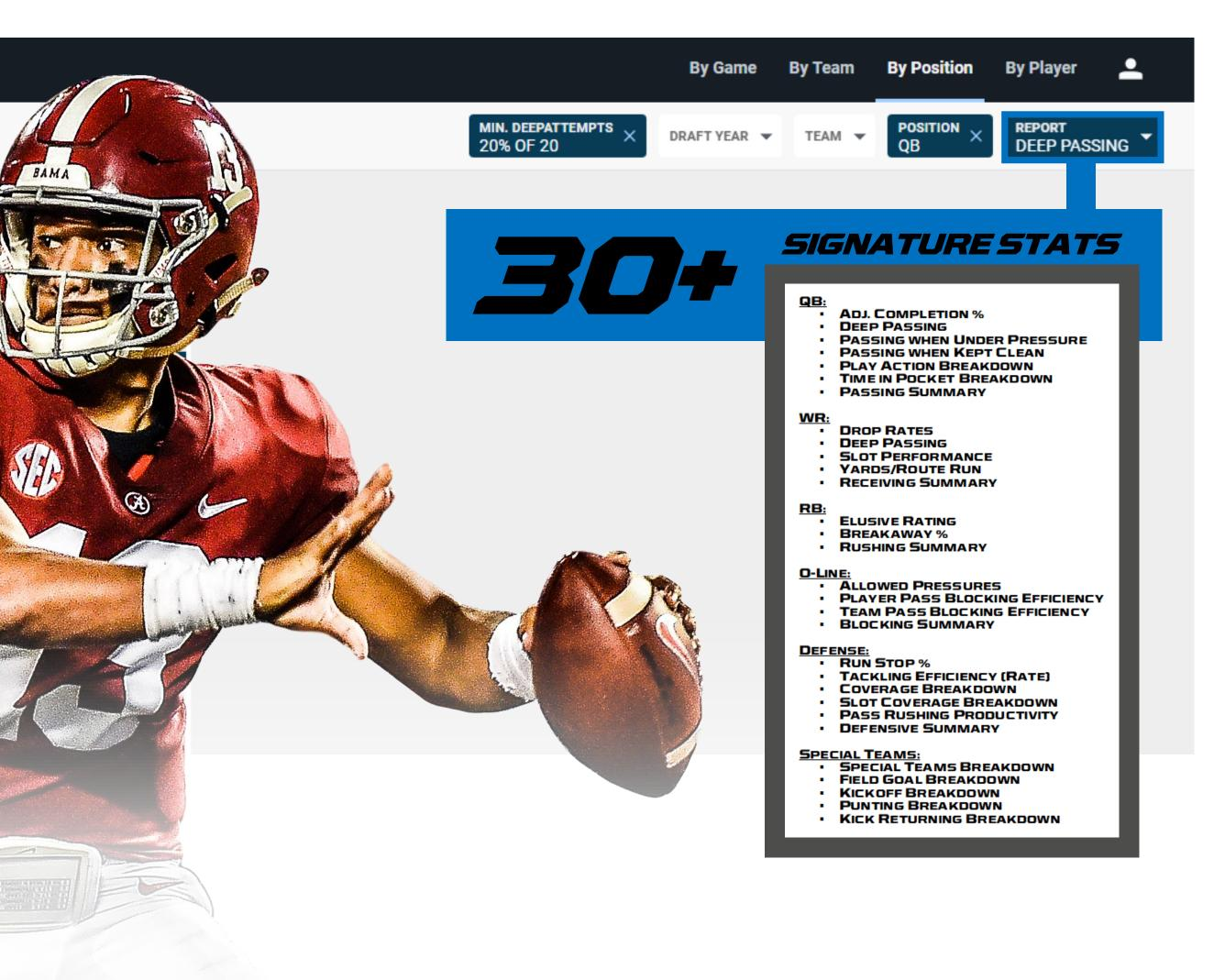
Deep Passing

The ability to successfully throw the deep ball is one that not all quarterbacks possess. This report shows only passing attempts targeted 20,

RANK	PLAYER	POS	#G	ТЕАМ	DB	ATT	DATT	сом	DRP	YDS
1	<u>Tua Tagovailoa</u>	QB	2	BAMACT	40	35	5	5	0	161
2	Drew Lock	QB	2	MIZZOU	74	70	11	10	0	341
3	Anthony Brown	QB	2	BCEAGL	25	24	7	6	0	166
3	Zac Thomas	QB	2	APPSTA	61	54	7	6	0	189
5	Daniel Jones	QB	2	DUKEBD	43	39	6	5	0	199
6	Justin Herbert	QB	2	<u>OUDUCK</u>	50	47	11	5	4	164
7	Tyler Wiegers	QB	2	EASTMI	60	48	9	6	1	207
8	Ross Comis	QB	3	UMASSM	27	22	4	3	0	123
8	Dorian Thompson-Robinson	QB	2	UCLABR	64	52	4	3	0	94
8	Brent Stockstill	QB	2	MIDTEN	85	72	4	2	1	67
8	Kilton Anderson	QB	2	<u>COASTA</u>	39	31	4	2	1	47
8	Taylor Powell	QB	1	MIZZOU	10	9	4	2	1	8

SEPARATE FROM YOUR COMPETITION





/ QBPA55INGMAP

PREMIUM STATS

LEAGUE NCAA

season 2018 * WEEKS REG + POST

Justin Herbert

DOB Age NaN College Jersey #10

Measurables							
Height	6'6"						
Weight	233						
Speed							

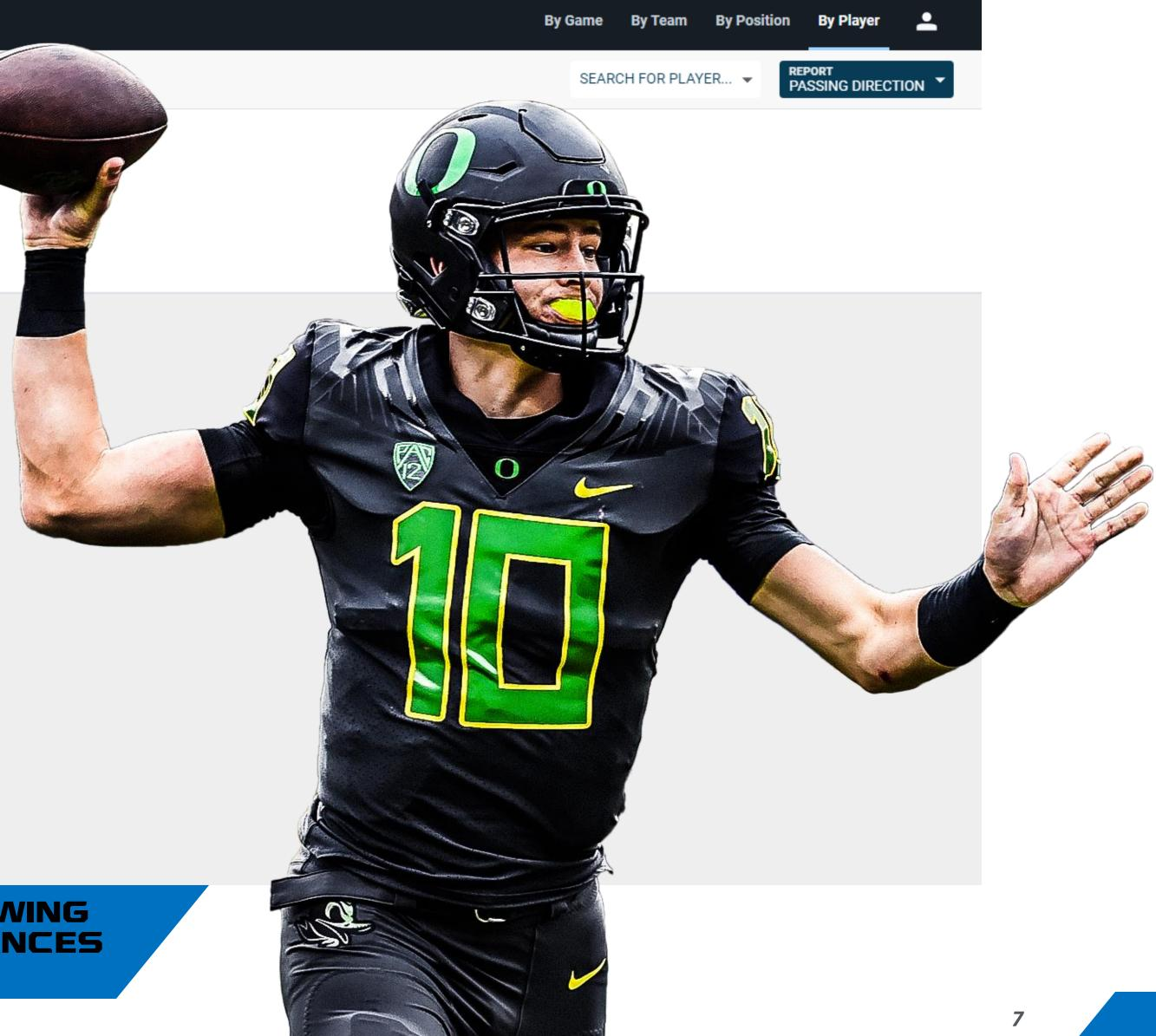
😯 Key

Passing by Direction

Outside Lef	t	Between Nur	mbers	Outside Right			
1/2 25 0 TD, 0 INT 95.8 NFL	95.3	3/8 121 3 TD, 0 INT 125.0 NFL	96.1	1/1 18 1 TD, 0 INT 158.3 NFL	88.1 20+		
3/4 44 1 TD, 0 INT 150.0 NFL	83.5	2/7 29 2 TD, 2 INT 44.3 NFL	61.7	1/2 24 0 TD, 0 INT 93.8 NFL	80.6 10+		
2/2 11 0 TD, 0 INT 89.6 NFL	62.6	4/6 29 0 TD, 0 INT 77.8 NFL	51.0	2/2 13 0 TD, 0 INT 93.8 NFL	<mark>61.7</mark> 0+		
0/0		11/12 217 2 TD, 0 INT 158.3 NFL	68.2	0/0			

LEARN HOW WELL A QB PERFORMED WHEN THROWING INTO EACH AREA OF THE FIELD, AT VARIOUS DISTANCES AND IN EACH DIRECTION.





COVERAGE MATCHUP

\equiv err premium stats



Coverage vs. Receiving

DAWGS

C



													Ву	Game	By Team	By Position	By Playe	r 📥
								GAME UGAB	GAME UGABUL @ SOUTHC 🔻					е southc		BOX SCORE	EREPORT GE VS. RECE	IVING 🔻
																		🕜 Key
MATCHUP	đ	POS	cov	TGT	REC	YDS	Y/REC	YAC	LNG	1ST	TD	INT	DRP	PBU				
Richard Lecounte	# D02	FS	82.8	1	1	8	8.0	0	8	0	0	0	0	0				
Deandre Baker	# D18	RCB	74.4	6	3	23	7.7	0	10	1	0	0	0	2				
Eric Stokes	# D27	RCB	66.4	1	1	8	8.0	0	8	0	0	0	0	0				
Monty Rice	# D32	MLB	63.3	1	1	-6	-6.0	-2	-6	0	0	0	0	0				
Natrez Patrick	# D06	WLB	55.7	1	0	0		0	0	0	0	0	1	0				
vs. Deebo Samuel	01	LWR	59.1	10	6	33	5.5	-2	10	1	0	0	1	2				
			_													6		
VS. ALL RECEIVERS	*	POS	cov	TGT	REC	YDS	Y/REC	YAC	1ST	LNG	TD	INT	DRP	PBU		Ś		-
J.R. Reed	# D20	FS	88.1	1	0	0		0	0	0	0	1	0	0				
Richard Lecounte	# D02	FS	82.8	3	3	24	8.0	3	0	12	0	0	0	0				110
Deandre Baker	# D18	RCB	74.4	9	6	47	7.8	4	2	16	0	0	0	2				
Tyrique McGhee	# D26	SCB	70.9	1	0	0		0	0	0	0	0	0	0				
William Poole	# D31	SCB	70.2	2	2	0	0.0	4	1	4	0	0	0	0				
Juwan Taylor	# D44	MLB	70.2	4	2	20	10.0	1	1	13	0	0	1	0				1
Eric Stokes	# D27	RCB	66.4	2	2	12	6.0	3	1	8	0	0	0	0				
Monty Rice	# D32	MLB	63.3	5	5	43	8.6	31	2	18	0	0	0	0				10
Tyson Campbell	# D03	LCB	56.9	8	6	105	17.5	33	5	44	2	0	0	0				
D'Andre Wallser	# D15	DOL D	De e		1	-	5.0	0	4	-	0	0	-1					

														Game	ļ
								GAME UGAB	UL @ SO	итнс `		Gu	GABUL		
матснир	ŧ	POS	cov	TGT	REC	YDS	Y/REC	YAC	LNG	1ST	TD	INT	DRP	PBU	
Richard Lecounte	# D02	FS	82.8	1	1	8	8.0	0	8	0	0	0	0	0	
Deandre Baker	# D18	RCB	74.4	6	3	23	7.7	0	10	1	0	0	0	2	
Eric Stokes	# D27	RCB	66.4	1	1	8	8.0	0	8	0	0	0	0	0	
Monty Rice	# D32	MLB	63.3	1	1	-6	-6.0	-2	-6	0	0	0	0	0	
Natrez Patrick	# D06	WLB	55.7	1	0	0		0	0	0	0	0	1	0	
vs. Deebo Samuel	01	LWR	59.1	10	6	33	5.5	-2	10	1	0	0	1	2	
VS. ALL RECEIVERS	ŧ	POS	cov	TGT	REC	YDS	Y/REC	YAC	1ST	LNG	TD	INT	DRP	PBU	
J.R. Reed	# D20	FS	88.1	1	0	0		0	0	0	0	1	0	0	
Richard Lecounte	# D02	FS	82.8	3	3	24	8.0	3	0	12	0	0	0	0	
Deandre Baker	# D18	RCB	74.4	9	6	47	7.8	4	2	16	0	0	0	2	
Tyrique McGhee	# D26	SCB	70.9	1	0	0		0	0	0	0	0	0	0	
William Poole	# D31	SCB	70.2	2	2	0	0.0	4	1	4	0	0	0	0	
Juwan Taylor	# D44	MLB	70.2	4	2	20	10.0	1	1	13	0	0	1	0	
Eric Stokes	# D27	RCB	66.4	2	2	12	6.0	3	1	8	0	0	0	0	
Monty Rice	# D32	MLB	63.3	5	5	43	8.6	31	2	18	0	0	0	0	
Tyson Campbell	# D03	LCB	56.9	8	6	105	17.5	33	5	44	2	0	0	0	
D'Andre Walker	# D15	ROLB	56.6	2	1	5	5.0	2	1	5	0	0	1	0	
Mark Webb	# D23	SS	56.1	2	1	5	5.0	6	0	5	0	0	0	0	e
Natrez Patrick	# D06	WLB	55.7	б	3	21	7.0	16	3	10	0	0	2	1. 1. 1. 1. 1. 1. 1. 1. 1. 1. 1. 1. 1. 1	- Della







										GR4	ADES							
SEASON	DB	ATT	сом	COM%	YDS	YPA	TD	INT	OFF	PASS	RUN	FUM	SK	BAT	DRP	TA	HAT	N
2018	65	60	46	76.7	761	12.7	9	1	94.0	94.4	47.7	38.9	3	0	3	0	0	150
2017	433	388	249	64.2	3,477	9.0	34	12	91.1	91.8	51.0	41.4	14	2	30	4	1	10
2015	194	160	106	66.3	1,205	7.5	10	3	67.3	62.7	73.5	29.3	15	0	8	4	0	101
	692	608	401	66.0	5,443	9.0	53	16					32	2	41	8	1	112





RYAN SMITH

RYAN.A.SMITH@PROFOOTBALLFOCUS.COM 732-915-0183

